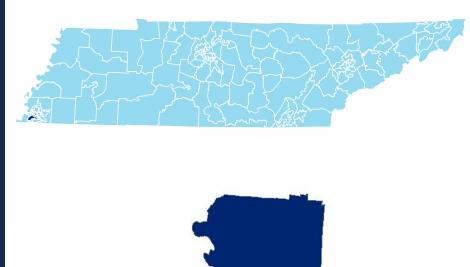
# District 91 - Achievement School District Schools Snapshot

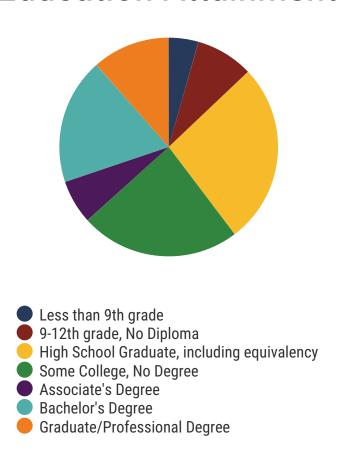




### District 91



#### **Education Attainment**



# Achievement School District Schools (3 of 32 Schools)

- GRAD Academy Memphis (Charter School)
- KIPP Memphis Preparatory Elementary (Charter School)
- KIPP Memphis Preparatory Middle (Charter School)

# 32 Schools



11,367 Average Daily Membership



\$54,373 average teacher salary State Average: \$50,099

### **Achievement School District Schools**



\$10,117 per pupil expenditure Statewide: \$9,307



53.2% **Graduation Rate** State Rate: 89.1%



**15.6** Average ACT Score State Average: 20.1

77.3%



60.7% College Going Rate State Rate: 61.5%



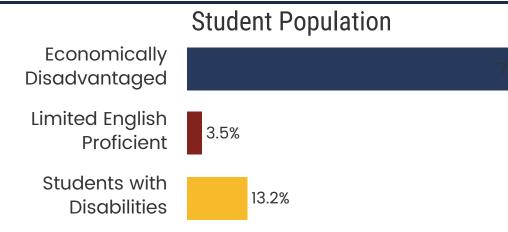
**Private Schools** State Count: 599

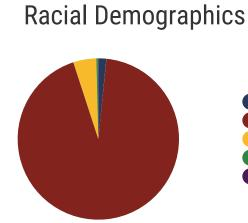
2017 District Designation:

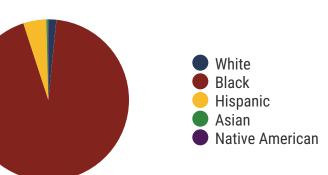
IN NEED OF **IMPROVEMENT** 

#### **Funding Sources**

Charter schools in the ASD receive the same funding as charter schools authorized by the local • board of education. These schools are entitled to all applicable federal dollars, including Title I and other Elementary and Secondary Education Act (ESEA) funds.



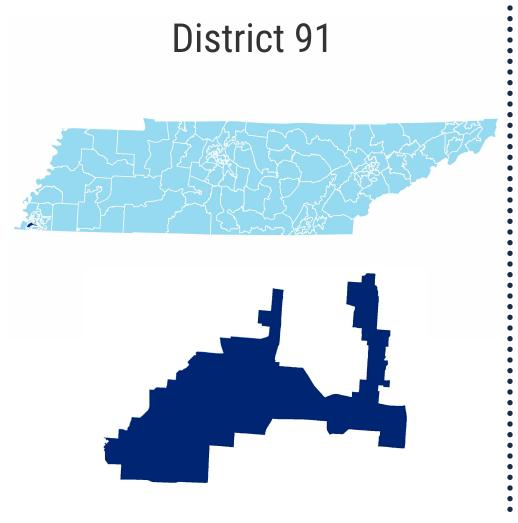




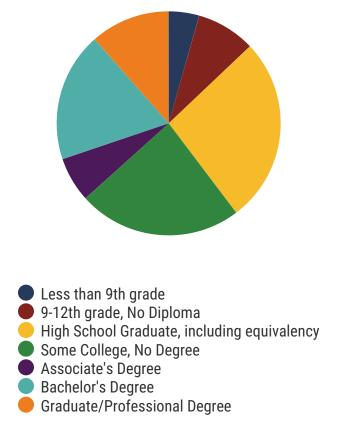
# **District 91 - Shelby County Schools Snapshot**







# **Education Attainment**



## Shelby County Schools (25 of 206 Schools)

- Alcy Elementary
- American Way Middle
- Campus Elementary
- Charjean Elementary
- Ford Road Elementary
- Getwell Elementary
- Goodlett Elementary
- Hamilton Elementary
- Hamilton High
- Hamilton Middle
- Homebound
- Knight Road Elementary
- Levi Elementary
- Magnolia Elementary

- Memphis College Preparatory
- Peabody Elementary
- Sheffield Career Technology Center
- Sheffield Elementary
- Sheffield High
- South Park Elementary
- South Side Middle
- Southern Avenue Charter School Of Academic Excellence Creative Arts
- Southwest Career Technology Center
- The Excel Center
- Veritas College Preparatory

# 206 Schools



103,703 Average Daily Membership



\$56,455 average teacher salary State Average: \$50,099



\$11,206 per pupil expenditure Statewide: \$9,307



**Shelby County Schools** 

79.6% **Graduation Rate** State Rate: 89.1%



**17.8** Average ACT Score State Average: 20.1



60.7% College Going Rate State Rate: 61.5%



State Count: 599

2017 District Designation:

**ACHIEVING** 

